TECHNOLOGICAL RESOURCES AT UP

FALL 2022 UNIVERSITY OF PORTLAND



WHERE TO GET HELP

- ► UP Help Desk
- ► (p) 503-943-7000
- ►(e) <u>help@up.edu</u>
- ► Monday through Friday 8:00am 5pm
- To report urgent issues or widespread outages after hours, please contact Public Safety at 503-943-7161

SUPPORT.UP.EDU

- •Schedule an appointment
- •Open a help ticket
- View help sheets
- See lab seat availability
- Download software
- Manage passwords





Open a ticket to have something fixed here!



Lab Seat Availability

Check to see if the labs are available



System Status

Check to see if there are any current outages



Knowledge Base

Browse and search articles



Software Download Center

Download software provided by UP



MyApps

Single Sign On application to navigate to commonly used web services



Submit an Idea

Have an idea? Please share it with us so we can improve!



Training Resources

Check out all the other available training resources that we provide



Manage Password

Reset Forgotten, Change Known Password, or update self-service password alternative contact information


GET CONNECTED ACCOUNTS

- UP Network account
 Access wi-fi, UP web resources,
 computer labs
- Passwords expire every 143 days
- NEVER share your password



UP will NEVER ask for your password via email



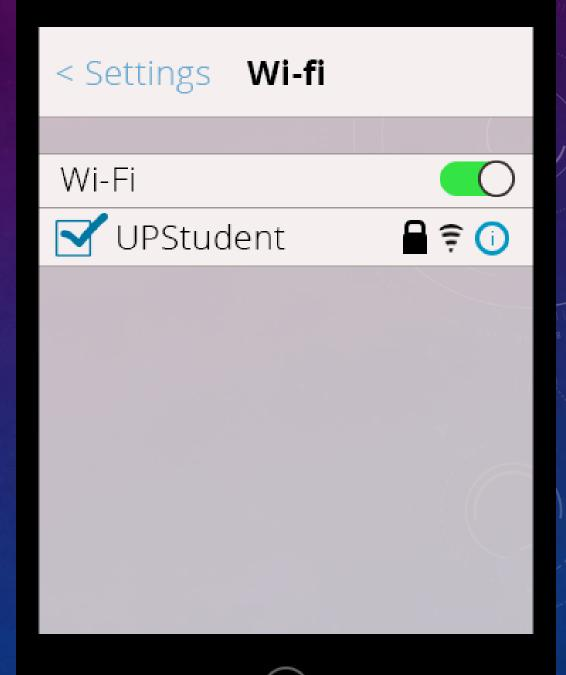


MULTI-FACTOR AUTHENTICATION

- Significantly enhances the security of your account
- Two points of security: something you know + something you have
- Setup MFA on your account and phone: **mfa.up.edu**

GET CONNECTED WIFI


- · Wifi on campus || UPStudent
- Guests may use <u>UPGuest</u>
- Connect other internet capable devices to <u>UPIoT</u>






WIFI NOTES

- Wifi is available in every building and many outdoor spaces
- Antivirus is required to connect a personal computer
- Bandwidth upgrades UP now enjoys 5 Gb/s



BYPASS YOUR DEVICES

- Some devices need to be manually bypassed to access Wi-Fi
- Help Desk can assist
- Bypass your own devices at: myupiot.campus.up.edu



GET CONNECTED

UP SINGLE SIGN ON

Microsoft

GET CONNECTED UP SINGLE SIGN ON (SSO)

- UP Single Sign On
- myapps.up.edu
- Sign in once || Access everything

PILOTSUP & SELFSERVE

PilotsUP - UP's intranet

• Like logging in to the UP website

Selfserve

 All your personal, protected data and registration

Student Handbook

Available on up.edu



LOGGING INTO MYAPPS.UP.EDU TO ACCESS PILOTS AND SELFSERVE

TIME FOR A DEMONSTRATION

PARENT PROXY ACCESS

- Share information such as grades and financial aid with family or trusted peers
- Set levels of access and start/end dates



Home / Alumni & Parent Relations / Parents

Parents

- + Meet Our Team
- Get Involved
- Events
- Important Dates
- Send Some Love
- University News
- + Parent Proxy
- + FAQs
- Resources

Explore Campus

Visit Portland

Parents

Welcome to our Parents website! As important members of our Pilot family, we hope our website is a valua resource for you as we partner in the development and success of your student during their UP journey.













UP.EDU/PARENTS

VIEW DETAILED INSTRUCTIONS
FOR SETTING UP AND ACCESSING
PARENT PROXY FOR BOTH
PARENTS AND STUDENTS



Computer Labs

- Library
 - Digital Lab
- Shiley Hall 208
- Virtual Computers
 - Desktop.up.edu
- Dorm Cluster Computers



PRINTING

- Networked printers available in labs
- \$10 dollar print budget per semester
 - @ \$.05 b&w || \$.15 color
 - Add money via kiosk in library
- Print from labs, virtual desktop, or web print via myapps
- We encourage students & profs to go green

Office 365

Your academic day across all your devices



OFFICE 365

- UP's cloud based productivity and collaboration solution
 - Your email, calendar, documents, and Office Online
 - 1TB of cloud storage
 - Share documents with students & faculty
 - Install full Office on up to 5 PCs/Macs & 5 mobile devices
 - Collaborate with Teams—share files, video chat
- Visit https://office.com for much more



Microsoft Teams







UP ONLINE LEARNING



MOODLE



All classes have a Moodle section created automatically



In most cases expect a syllabus, online assignments, quizzes, and grades

LINKED IN LEARNING

- Premium video tutorial content
 - Formerly Lynda.com
 - Learn software (MS Office, Adobe, CRMs, Windows/MacOs/iOS)
 - Web design (coding, Javascript, Wordpress, graphics, SEO)
 - Professional and business skills





Course info, directory, maps, calendars, and more



/w1.up.edu/is/support/new-student.html



Information Services

Support

Help Desk

Media Services

New Student

Manage Passwords

Single Sign On

Academic Technology

Accessible Technology

Classrooms and Labs

Cybersecurity

Email

Mobile App

Office 365

Printing Software

Technology Purchasing

reciniology i di cilasii,

Technology Training

neDrive_1_8-23-2017.zip *

New Student

Welcome



The Office of Information Services (IS) would like to take this opportunity to wish you an enjoyable and productive academic year. IS envisions leveraging information technology to support the pursuit of knowledge in an integrated environment. We believe technology can foster an open, collaborative, and unifying culture.

To help you get started with technology, we've compiled the following checklist.

Before You Arrive

Computer

Most students bring a personal laptop (Windows or Mac) to campus. Both device types are supported on our network and typically meet the academic and entertainment needs of our students.

 $Prepare \ your \ computer \ for \ campus \ by \ visiting \ the \ Software \ Download \ center \ and \ installing \ the \ following \ \textit{FREE} \ software:$

- Anti-virus Software REQUIRED for ALL computers on the UP network
- Microsoft Office 2016 Also available at portal.office.com
- Read and Write Gold Accessibility software
- · VMWare View Access student courseware via a virtual windows desktop

UP.EDU/IS

 Check out our "New Student" section on up.edu/is

THANK YOU!

PRESENTER: BRAD KERR, ACADEMIC TECHNOLOGY CONSULTANT

KERR@UP.EDU